Facts & Figures: ICT in Africa





Population Total

1,340,598,447



Percentage of Youngs

percentage of population of young people (0-24)



Literacy Rate

Literacy rates in Africa are estimated at roughly 70%



Digital Connection

Percentage of population digitally connected.(2017)

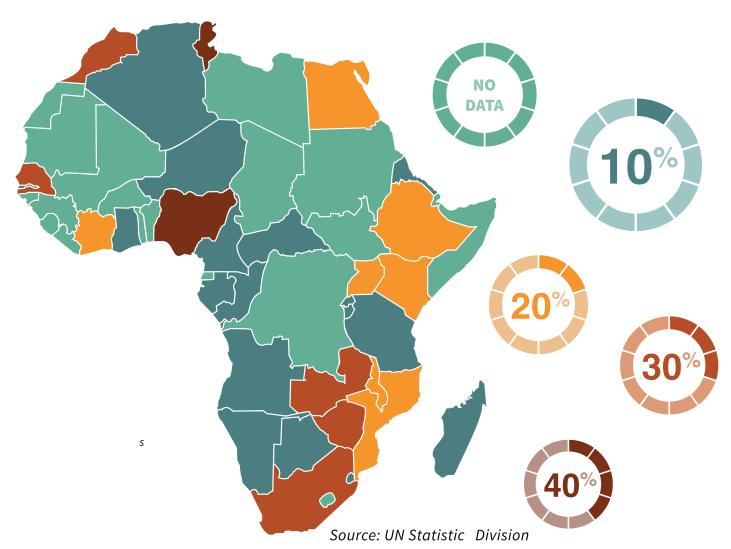


Internet penetration

internet penetration (% population) - Dec, 2019

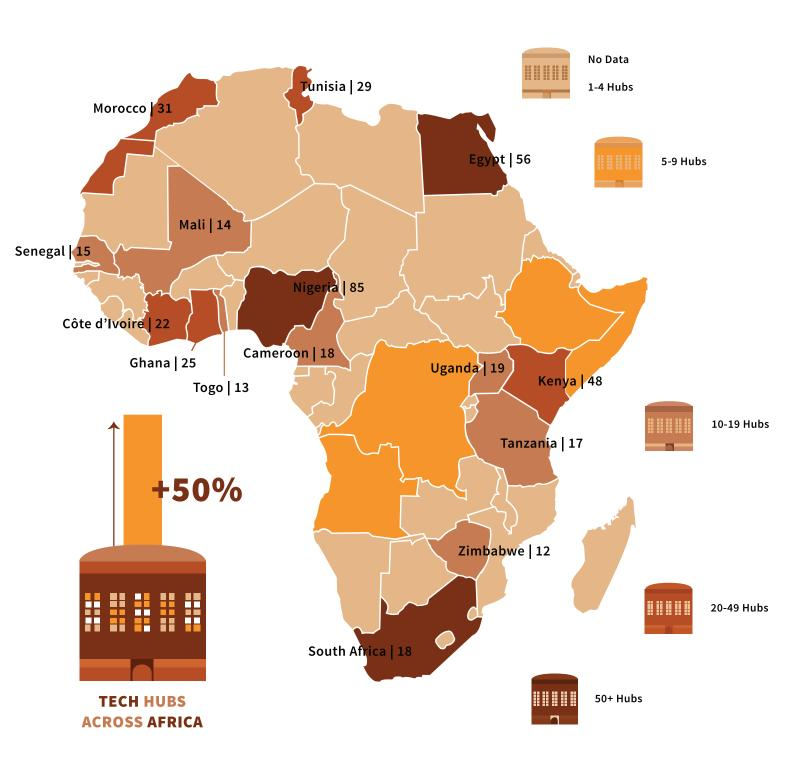
Proportion of total manufacturing value added from medium and high-tech industry (MHT)

SDG Indicator 9.B.1: Higher values indicate a country's industry sector is focused on high-tech manufacturing.



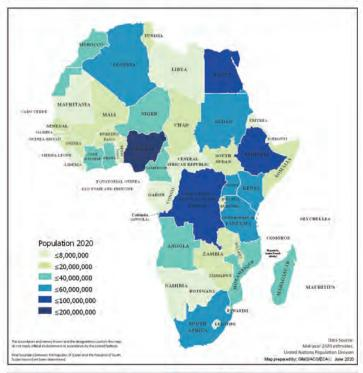
Ecosystem Accelerators in Africa - Tech Hubs Landscape 2019

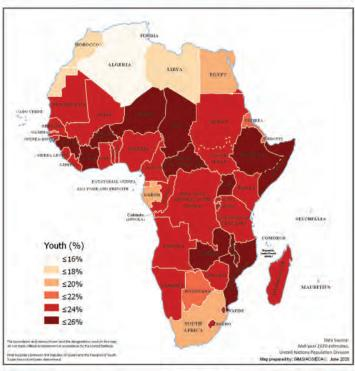
Startup and innovation culture is deepening on the continent.



Total Population in Africa (est. 2020)

Youth in Africa (%, age 15 - 24)



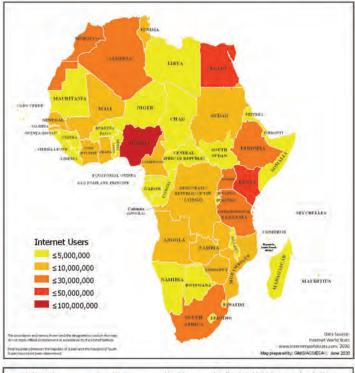


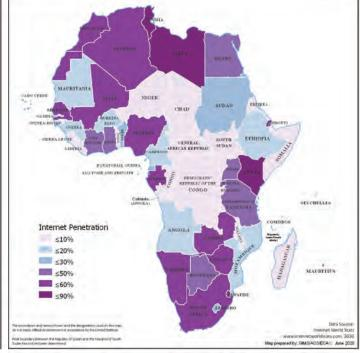
Cabo Verde	Comoros	Mauritius	São Tomé and Principe	Seychelles



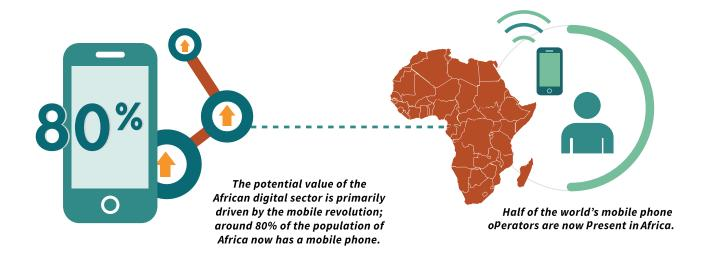
Internet Users in Africa (2019)

Internet Penetration in Africa (% Population)











The economic contribution of mobile phones accounts for 7.6% of the continent's GDP, at roughly 240 billion US dollars by the end of 2020.

Countries such as Rwanda, Mauritania, Kenya and Senegal have generated strong growth through e-commerce platforms. The regional mobile money market is projected to be worth 14 billion US dollars by the end of 2020.











